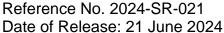




## SPECIAL RELEASE

## Birth Statistics JANUARY 2024





This special release presents statistical data on births occurring for the month of January 2024 in the Province of Cavite. This publication shows the disaggregated data of live births by sex and by registration status down to city/municipal level. It also presents the total registered live births by nationality of father and mother, usual residence of the mother, and type of birth. The civil registry documents transmitted by the Local Civil Registry Offices (LCROs) to Cavite Provincial Office for machine processing served as the source of data in preparation of this publication.

## Births in Cavite

Table 1 shows that there were 5,222 registered live births in the Province of Cavite for the month of January 2024. Male births accounted for 51.0 percent or 2,664 of the total births while female births accounted for 49.0 percent or 2,558. Males were higher by 106 than females. Five (5) cities and ten (10) municipalities recorded more male births than females. These were as follows: Cities of Bacoor, Carmona, Dasmariñas, Imus, and Tagaytay City and municipalities of Alfonso, General Emilio Aguinaldo, Indang, Kawit, Magallanes, Mendez, Naic, Noveleta, Rosario and Tanza. The same number of male and female births were recorded in Amadeo.

The City of Bacoor recorded the highest registered live births with 871 composed of 446 males and 425 females. This was followed by City of Dasmariñas and Trece Martires City with 830 and 694 registered live births, respectively. The least registered live births were recorded in Alfonso with 15, followed by Amadeo and Ternate with 18 and 20 live births, respectively.

TABLE 1. Total Registered Live Births by Sex and by City/Municipality, Cavite: January 2024

Cities/ Municipalities	Both Sexes	Male	Female	
Alfonso	15	8	7	
Amadeo	18	9	9	
City of Bacoor	871	446	425	
City of Carmona	75	39	36	
Cavite City	101	47	54	
City of Dasmariñas	830	442	338	
General Emilio Aguinaldo	24	15	9	
City of General Trias	513	253	260	
City of Imus	403	208	195	
Indang	65	33	32	
Kawit	95	48	47	
Magallanes	24	16	8	
Maragondon	48	22	26	
Mendez	43	22	21	
Naic	322	164	158	
Noveleta	56	33	23	
Rosario	57	32	25	
Silang	406	192	214	
Tagaytay City	91	52	39	
Tanza	328	175	153	
Ternate	20	9	11	
Trece Martires City	694	339	355	
General Mariano Alvarez	123	60	63	
TOTAL	5,222	2,664	2,558	

Source: Philippine Statistics Authority, 2024 Vital Statistics. Preliminary.

Table 2 shows that 80.8 percent or 4,219 were timely registered and 19.2 percent or 1,003 were late registered. Timely registered births were registered within the reglementary period of 30 days. These births were higher by 3,216 compared to late registered births.

General Emilio Aguinaldo had the highest percentage of timely registered births with 91.7 percent or 22 out of 24 total registered births. This was followed by Tagaytay City with 87.9 percent or 80 out of 91 total registered births and Maragondon with 87.5 percent or 42 out of 48 total registered births. On the other hand, Ternate recorded the highest percentage of late registered births with 60.0 percent or 12 out of 20 registered births, followed by Magallanes with 54.2 percent or 13 out of 24 registered births and Mendez with 48.8% or 21 out of 43 registered births.

TABLE 2. Total Registered Live Births by Registration Status, Cavite: January 2024

Cities/ Municipalities	Total	Timely	Percentage of Timely Registered	Late	Percentage of Late Registered
Alfonso	15	12	80.0	3	20.0
Amadeo	18	13	72.2	5	27.8
City of Bacoor	871	715	82.1	156	17.9
City of Carmona	75	63	84.0	12	16.0
Cavite City	101	81	80.2	20	19.8
City of Dasmariñas	830	701	84.5	129	15.5
General Emilio Aguinaldo	24	22	91.7	2	8.3
City of General Trias	513	420	81.9	93	18.1
City of Imus	403	315	78.2	88	21.8
Indang	65	43	66.2	22	33.8
Kawit	95	71	74.7	24	25.3
Magallanes	24	11	45.8	13	54.2
Maragondon	48	42	87.5	6	12.5
Mendez	43	22	51.2	21	48.8
Naic	322	247	76.7	75	23.3
Noveleta	56	48	85.7	8	14.3
Rosario	57	37	64.9	20	35.1
Silang	406	336	82.8	70	17.2
Tagaytay City	91	80	87.9	11	12.1
Tanza	328	263	80.2	65	19.8
Ternate	20	8	40.0	12	60.0
Trece Martires City	694	575	82.9	119	17.1
General Mariano Alvarez	123	94	76.4	29	23.6
TOTAL	5,222	4,219	80.8	1,003	19.2

Source: Philippine Statistics Authority, 2024 Vital Statistics. Preliminary.

Figure 1 shows that 5,215 or 99.9 percent were babies with Filipino parents and 7 or 0.1 percent were babies with one (1) foreign parent. Births with Filipino parents were higher by 5,208.

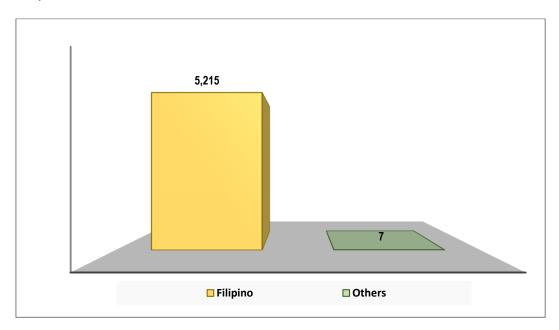


FIGURE 1. Total Registered Live Births by Nationality of Father and Mother: January 2024 Source: Philippine Statistics Authority, 2024 Vital Statistics. Preliminary.

Figure 2 shows that the majority of the babies' mother were residents of Cavite with a total of 5,128 while residents of other provinces were 94.

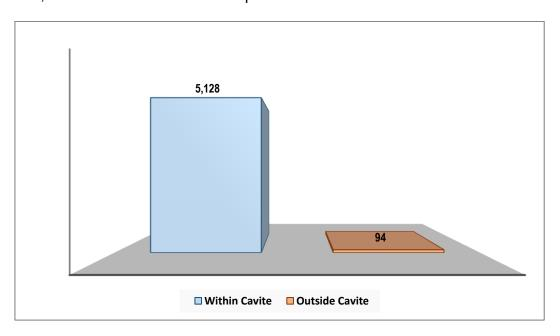


FIGURE 2. Registered Live Births by Usual Residence of the Mother, Cavite: January 2024

Source: Philippine Statistics Authority, 2024 Vital Statistics. Preliminary.

Figure 3 shows that majority of birth deliveries were single with a total of 5,188 of which 2,644 were males and 2,544 were females. It was followed by twins with 34 composed of 20 males and 14 females.

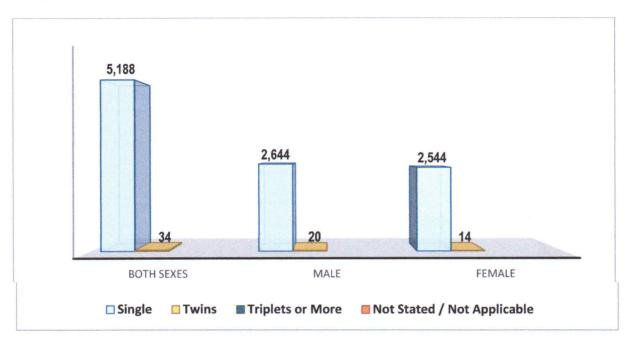


FIGURE 3. Registered Live Births by Type of Birth and by Sex, Cavite: January 2024

Source: Philippine Statistics Authority, 2024 Vital Statistics. Preliminary.

## Summary

The Province of Cavite had recorded a total of 5,222 live births for the month of January 2024. Male births were predominant in the province. Overall, males outnumbered females by 106. The highest number of registered births came from the City of Bacoor with 871 and the least came from Alfonso with 15 live births only. Timely registered births were higher than late registered births. There were also more live births with Filipino parents than births with one (1) foreign parent. Majority of the mothers were residents of Cavite and among the types of birth, single was the most common.

Lucia Iraida A. Soneja Chief Statistical Specialist